



SERVICE REQUEST MANUAL

EMPLOYEE RESIDENCE VISA CANCELLATION

Purpose

This document is designed to define and illustrate the online process related to 'Request for Residence Visa Cancellation'. This document will brief you on how to apply for this service request and what to expect at the different stages in terms of the online interface, the notification emails and the text messages as well as the expected output.

Relevant Documents

The Request for Residence Visa Cancellation' operates in conjunction with, but not limited to the below stated policies and guidelines:

- Residence Visa Cancellation Guideline;
- DMCC Company Regulations;
- Free Zone Rules & Regulations;
- And Federal Authority for Identity & Citizenship (FAIC) Rules and Regulations.

Applicability

This document will be applicable to all DMCC member companies with active licence who are applying for visa cancellation for their existing employees.





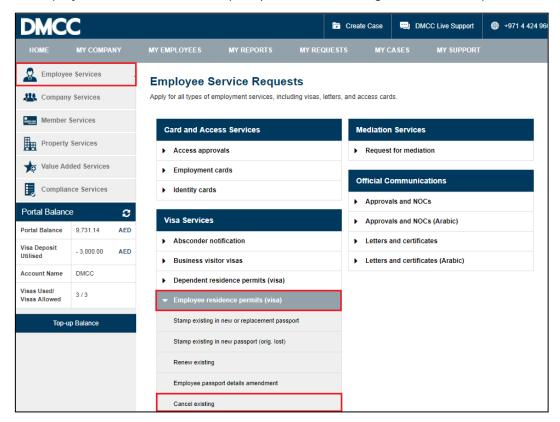
Important Notes

- In case the employee's salary is equal to or less than AED 5000, the company have the option to select signing the end of service over the counters or by E-mail
- For employees who have sponsored dependents, they must proceed to cancel their dependents' visas before proceeding with their own visa cancellation.
- In case the employee needs to cancel his / her visa after the expiry of the grace period (30 days from the date of expiry) then a penalty will be levied and further documentation:
 - Out-Pass Fees.
 - Passport size photos (for the out-pass issuance as the applicant must leave the country after the cancellation is done).
 - Air ticket to be booked 5 days from the date of cancellation.
- For the company manager visa cancellation, the company must apply first for a service request for change of manager before proceeding with the cancellation.
- The visa deposit will be released after the cancellation is done from the immigration department (FAIC) and the service request is closed.
- For outside the country cancellation (more than 3 months), no documents are required to be submitted at the DMCC Client Service Centre counter.
- For outside the country cancellation less than 3 months, the original passport is required to be submitted at the DMCC Client Service Centre counter.
- If the company licence and / or establishment card are expired, the application for the residence visa cancellation can still be processed.

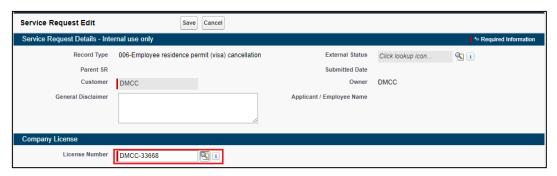




1. Complete the application form to apply for 'Employment Services - Visa services - Employee Residence Permits (Visa) – Cancel Existing' on the DMCC portal.



2. Insert company's valid licence number.



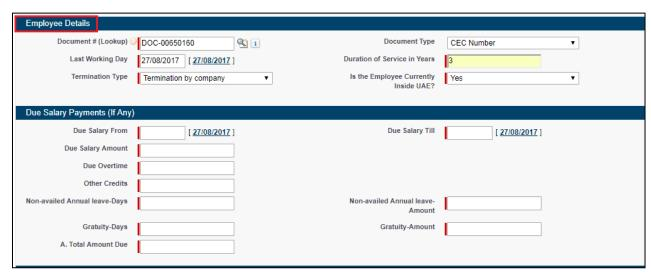




3. To prioritize the application, please tick the 'Priority Application' box. (Optional and for an additional fee. Please refer to the Schedule of Charges)



4. Fill in the 'Employee Details' and 'Due Salary Payment'. Kindly ensure that all details are correct and accurate.





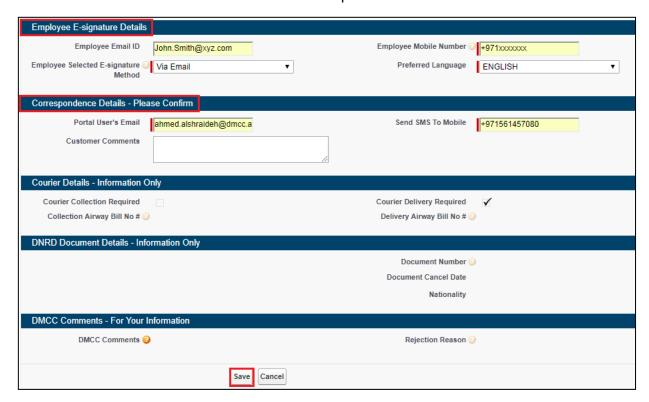


5. Fill in the 'Deductions' if any, 'Net amount Payable' and 'Payment Acknowledgement'.





6. Fill in the 'Employee E-Signature Details'. Please ensure to enter a valid email address and mobile number of the employee. Fill in the portal user details and mobile number to receive status notifications from DMCC in the 'Correspondence Details'; and click 'Save' to receive the service request number.







7. In case the applicant is sponsoring Dependents, you must check the box for "is applicant sponsoring Dependents".



8. Take a note of the service request number for future follow-ups and company records.

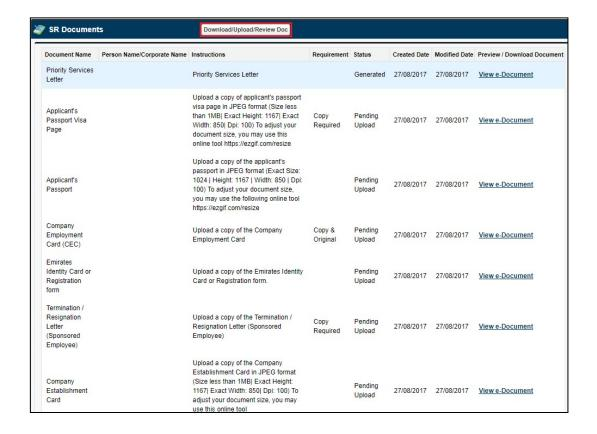






- 9. Click the 'Download/Upload/Review Doc' button to upload the required documents under the 'SR Documents' section.
- 10. Please make sure to read the Disclaimer before submitting the application.





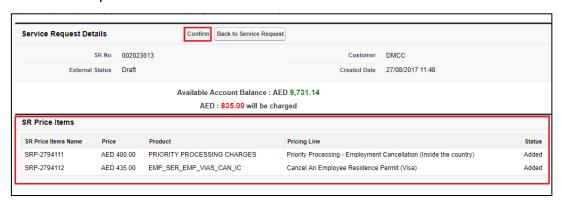




11. After uploading the documents, click 'Submit' and proceed with the payment.



12. Check the price details and click 'Confirm'.



13. You will receive an email notification from DMCC confirming that the application is submitted.





14. The HR Signatory of the company receives an email notification with the relevant employment documentation to electronically sign them.



Dear Valued Member,

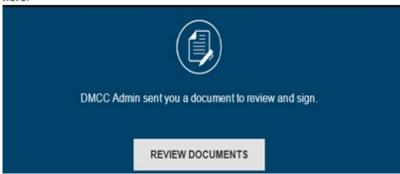
this email contains the End of Service Entitlement for John Smith. Please review and electronically sign the documentation in order to proceed with the Cancel existing-Employee residence permits (visa)-Visa Services.

Once you have e-signed the End of Service Entitlement this will automatically be sent to the employee for his / her e-signature if you have selected 'e-signature by email' for your employee. If you have opted for the employee to do 'in person signing at DMCC Counter', please ensure you provide the employee with a copy of his / her End of Service Entitlement before the employee comes to the counters to e-sign the documentation.

The employment relationship between you and your employee is governed by the UAE Federal Law No. 8 of 1980 (as amended) (the Labour Law). Hence, the End of Service Entitlement must be in line with the employment contract terms.

Before you proceed with e-signing, DMCC recommends that you read through the below guidelines and FAQs to learn more about DMCC's employment matters and how to electronically sign the documentation.

Once you are ready to proceed, you can review and sign the documentation here.







15. Once the HR signatory has completed the e-signing, the employee receives a notification to e-sign the same employment documentation.



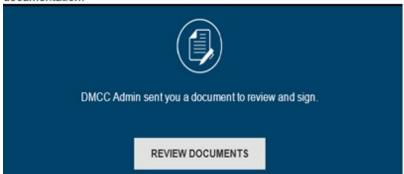
Dear John Smith,

This email contains your End of Service Entitlement signed by XYZ DMCC and is now ready for you to review and electronically sign in order to process the Cancel existing-Employee residence permits (visa)-Visa Services.

The employment relationship between you and your employer is governed by UAE Federal Law No. 8 of 1980 (as amended) (the Labour Law).

Your employment contract had set out the terms and conditions of your employment terms; so it is important that you read through the End of Service Entitlement carefully to ensure that it is in line with those terms. If you have any doubts, you can contact the employer at ABCD@XYZ.ae.

Before you proceed with e-signing, DMCC recommends that you read through the below guidelines and FAQs to find out more about the DMCC | business community, employment matters and how to electronically sign the documentation.







16. Once both parties have signed the end of service entitlement documents, the step status will be updated as 'Closed'.



- 17. You will receive an email notification confirming the submission of documents to the Immigration Department (FAIC).
- 18. You will receive a notification email for the delivery once the application is approved by the Immigration Department (FAIC).
- 19. Once the approval is obtained from the FAIC, the Cancellation E-Documents will be uploaded under the visa cancellation service request Documents/uploads to be printed/download.







20. You can check the status of your application at any stage on the DMCC website via the Visa Status Checker at www.dmcc.ae/free-zone/support/how-guides/visa-status-checker.

